Japan Tobacco Inc.

Fact Sheets

2018

	0	01	Financ	cial Da	ata
--	---	----	--------	---------	-----

- 009 International Tobacco Business
- **012** Japanese Domestic Tobacco Business
- 023 Number of Employees/Subsidiaries and Affiliates
- **024** Glossary



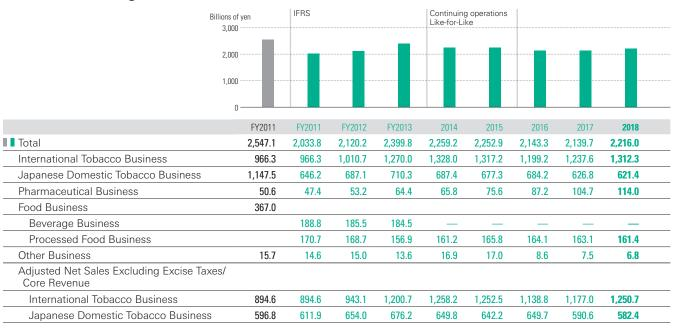
Fact Sheets

Financial Data

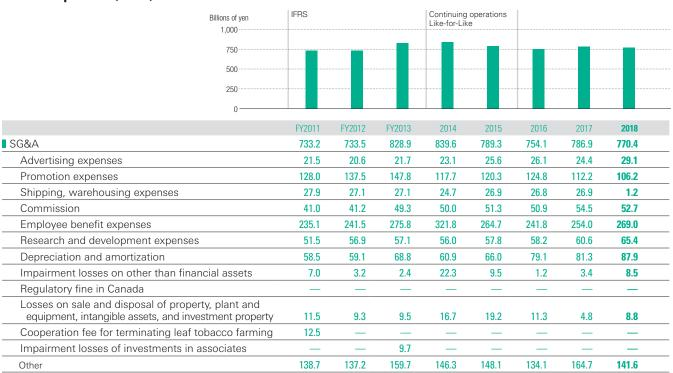
In 2015, the beverage business was classified as discontinued operations in accordance with IFRS requirements. Consequently, profit (loss) and some items from continuing operations and discontinued operations are presented separately for the financial results of 2015. To provide a fair business performance comparison with the results of 2016, we provide the figures with a focus on continuing operations of 2015, except those related to the balance sheet, which are on a continuing and discontinued operations combined basis.

In addition, FY2014 was a transitional period due to the unification of the accounting period. For the purpose of fair business performance comparison, we are providing figures for the twelve-month (January 1 – December 31, 2014) period with regard to all business segments in continuing operations (Like-for-Like basis).

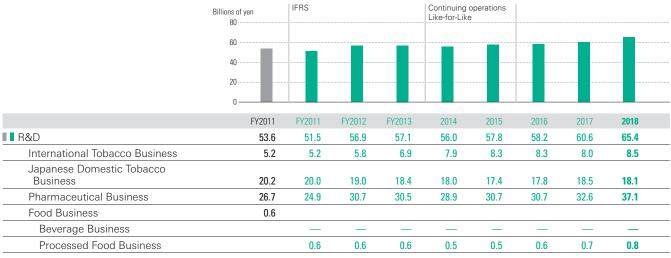
Net Sales Excluding Excise Taxes/Revenue



SG&A Expenses (IFRS)




R&D Expenses

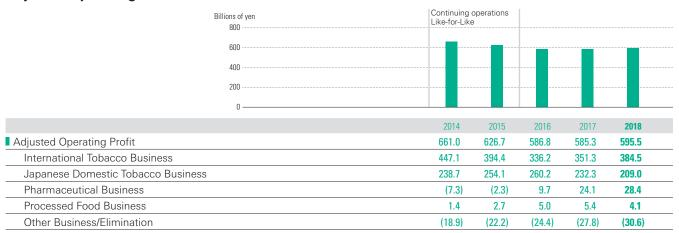


Note: The aforementioned research and development expenses included 0.8 billion yen for 2017 and 2018, respectively (IFRS), relating to basic research not affiliated to any segment (plant biotechnology related research, etc.) and conducted by JT corporate division.

EBITDA/Adjusted EBITDA

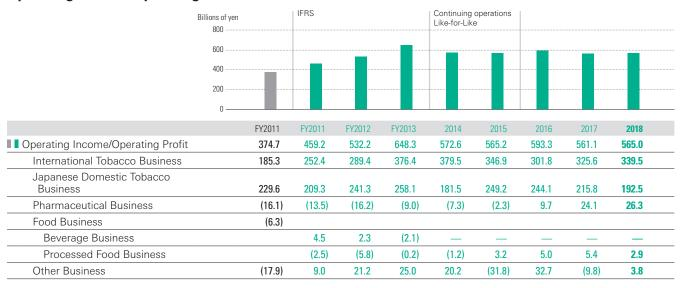


Adjusted Operating Profit (IFRS)



Note: Figures for adjusted operating profit of 2014 are unaudited.

Operating Income/Operating Profit



Financial Income and Expenses (IFRS)



Net Income/Profit (attributable to owners of the parent company)



FY2014, a transitional period for the change in accounting period, covers nine months from April 1, 2014 to December 31, 2014 for the Japanese domestic business. The same change in accounting period is applied to the Company's consolidated subsidiaries whose current closing date was other than December 31 (Reported basis).

For the purpose of a fair comparison and reference, we are providing figures for the twelve-month (January 1-December 31) period with regard to all business segments in continuing operations (Like-for-Like basis).

Earnings per Share (EPS)/Basic Earning per Share



Notes: A 200 for 1 stock split went into effect on July 1, 2012.

Calculated on the assumption that this share split was conducted at the beginning of FY2011 (April 1, 2011). The IFRS figures refer to the right hand scale in the graph.

Return on Equity (ROE)/ROE (attributable to owners of the parent company)



Return on Assets (ROA)



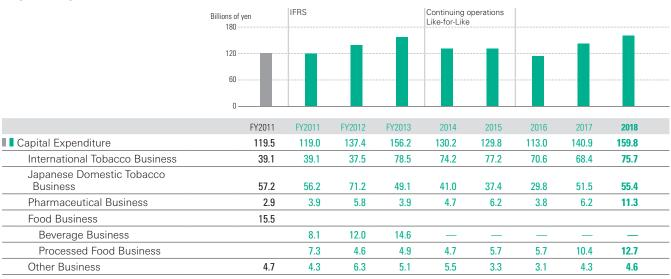
Operating Income Margin/Operating Profit Margin



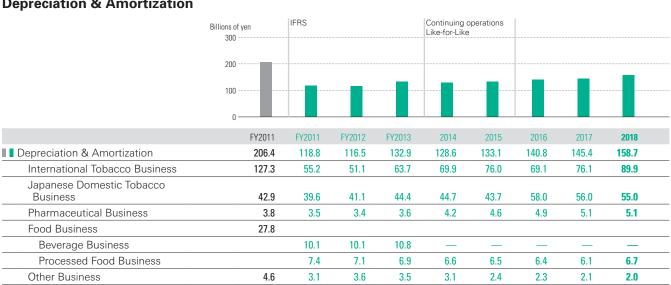
Free Cash Flow (FCF)



Capital Expenditure (CAPEX)



Depreciation & Amortization



Total Assets



Total Equity and Equity Ratio/Total Equity and Equity Ratio (attributable to owners of the parent company)



Book Value per Share (BPS)/Book Value per Share (attributable to owners of the parent company)



Notes: A 200 for 1 stock split went into effect on July 1, 2012.

Calculated on the assumption that this share split was conducted at the beginning of FY2011 (April 1, 2011).

The IFRS figures refer to the right hand scale in the graph.

Liquidity and Interest-Bearing Debt



Note: Interest-Bearing Debt includes lease obligations.

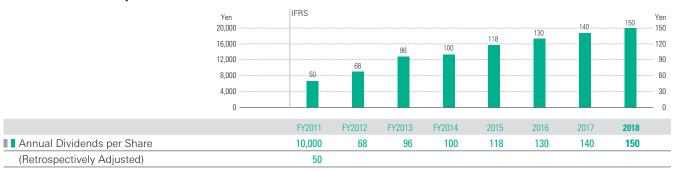
Debt/Equity Ratio



Interest Coverage Ratio



Annual Dividends per Share



Notes: A 200 for 1 stock split went into effect on July 1, 2012.

Calculated on the assumption that this share split was conducted at the beginning of FY2011 (April 1, 2011). The IFRS figures refer to the right hand scale in the graph.

Dividend Payout Ratio on a Consolidated Basis



^{*} Payout Ratio before goodwill amortization ** Based on basic EPS from continuing operations

International Tobacco Business

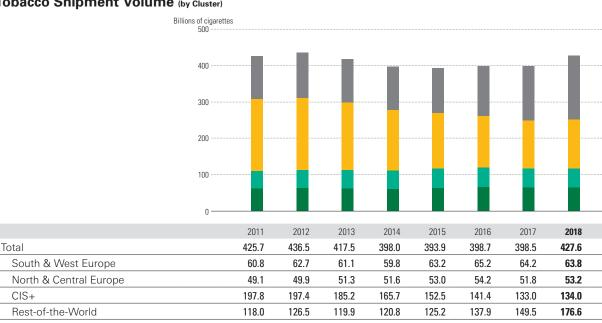
(Results for the 12 months ended December 31)

Tobacco Shipment Volume (by Brand)



Note: The figures were restated with the change of HVT conversion rate since 2013. From 2018, we changed GFB definition from 9 brands to 4 brands (Winston, Camel, MEVIUS and LD).

Tobacco Shipment Volume (by Cluster)

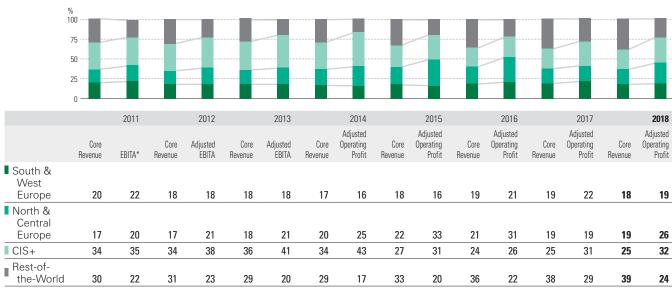


Note: The figures were restated with the change of HVT conversion rate since 2013.

Core Revenue & Adjusted EBITDA/Adjusted Operating Profit



Cluster Split



^{*}EBITA based on US GAAP

Share of Markets in Key Markets (12 month moving average, December)

	2011	2012	2013	2014	2015	2016	2017	2018
France	16.0%	17.5%	20.0%	20.8%	21.4%	22.0%	22.0%	23.2%
Italy	20.5%	21.4%	21.6%	19.9%	21.1%	22.7%	23.1%	23.9%
Russia	37.1%	36.4%	36.5%	34.9%	33.6%	32.8%	33.2%	35.6%
Spain	20.2%	20.3%	21.0%	21.7%	22.3%	22.8%	24.0%	24.8%
Taiwan	38.1%	38.9%	39.4%	38.4%	39.2%	39.9%	41.7%	42.5%
Turkey	24.1%	26.3%	26.6%	29.0%	30.2%	29.4%	28.8%	27.7%
UK	38.3%	39.4%	40.8%	41.3%	42.0%	41.7%	40.4%	41.3%

Note 1: The figures were restated with the change of HVT conversion rate since 2013.

Note 2: Market share of Russia includes Donskoy Tabak as of August 2018. Source: Nielsen, Logista and IRI

Tobacco Tax Structure (in Russia)

(RUB)	2017	2018	Change
Minimum Tax (ths. cg.)	2,123	2,335	10%
Ad valorem tax (to retail price)	14.5%	14.5%	0%
Specific tax (ths. cg.)	1,562	1,718	10%
VAT (% of pre-VAT price)	18%	18%	0%
[To weighted average price per pack] (RUB)	2017	2018	Change
Weighted average retail price	88.36	105.84	20%
Ad valorem tax	12.81	15.35	20%
Specific tax	31.24	34.36	10%
VAT	15.90	19.05	20%
Weighted average retail price before tax	28.40	37.08	31%

Note: JTI estimates

Number of International Factories



Note: 3 leaf processing factories are integrated in international finished goods manufacturing factories, excluded from the other tobacco-related factory counts.

International Tobacco Manufacturing-related Factory Location

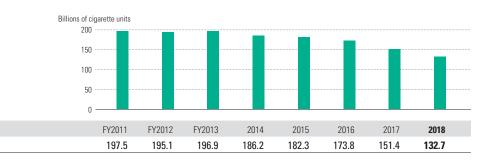


Japanese Domestic Tobacco Business

Since FY2014, the Company has changed its fiscal year ends to December 31; before FY2014, the fiscal years were ended March 31.

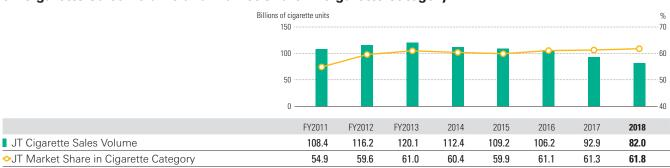
As a Like-for-Like basis, twelve-month (January 1 – December 31) results of the Japanese domestic tobacco business have been disclosed for 2014.

Cigarette Industry Volume

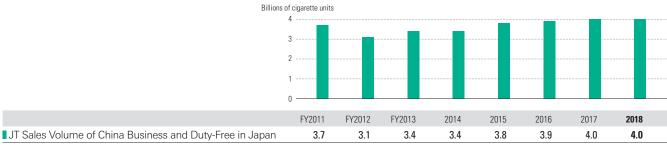


■ Cigarette Industry Volume Source: Tobacco Institute of Japan

JT Cigarette Sales Volume and Market Share in Cigarette Category

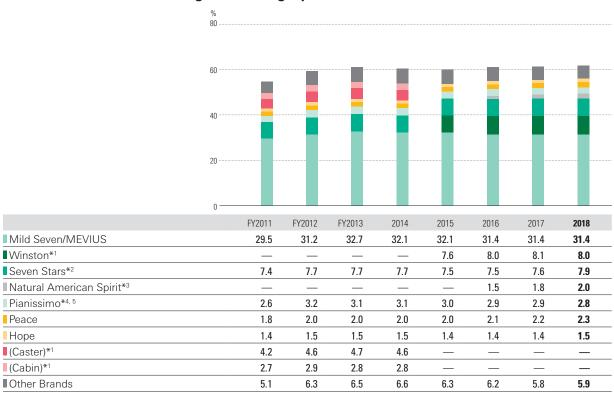


JT Sales Volume of China Business and Duty-Free in Japan



Note: China business covers China, Hong Kong, and Macau markets.

Market Share of Brands in Cigarette Category



^{*1} Cabin and Caster were integrated into the Winston family in August 2015.

Top 20 Selling Cigarettes Products in Japan in Cigarette Category (Apr. 2017 - Mar. 2018)

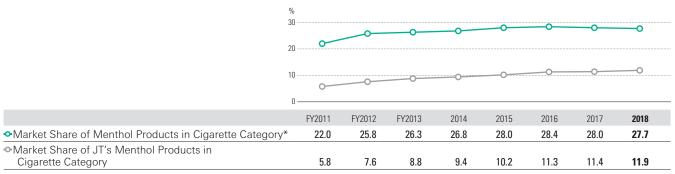
	Product	Brand Owner	Market share in cigarette category (%)
1	Seven Stars	JT	4.0
2	MEVIUS One 100's Box	JT	3.1
3	MEVIUS Super Lights	JT	2.8
4	Wakaba	JT	2.2
5	MEVIUS Extra Lights	JT	2.1
6	Seven Stars Box	JT	2.1
7	MEVIUS Lights	JT	2.1
8	MEVIUS	JT	2.0
9	Echo	JT	2.0
10	MEVIUS Super Lights 100's Box	JT	1.7
11	MEVIUS Extra Lights 100's Box	JT	1.6
12	Kent 1 100's Box	BAT	1.5
13	Marlboro Menthol 8 Box	PMI	1.5
14	Winston Caster White One 100's Box	JT	1.5
15	Marlboro KS Box	PMI	1.5
16	MEVIUS Extra Lights Box	JT	1.3
17	Winston Caster White 5	JT	1.3
18	MEVIUS One	JT	1.2
19	MEVIUS Premium Menthol Option Purple 5	JT	1.1
20	MEVIUS One Box	JT	1.1

Source: Tobacco Institute of Japan

^{*2} Retrospective of figures for "Alaska," which was integrated into the Seven Stars family in October 2011.

^{*3} Acquired Natural American Spirit business outside the United States in January 13, 2016.
*4 Retrospective of figures for "icene" and "Lucia," which were integrated into the Pianissimo family in January 2010.
*5 "Bevel" was integrated into the Pianissimo family in March 2017.

Market Share of Menthol Products in Cigarette Category



^{*} Market Share in top 100 sales products

Market Share of Products Priced at ¥490 or more per pack



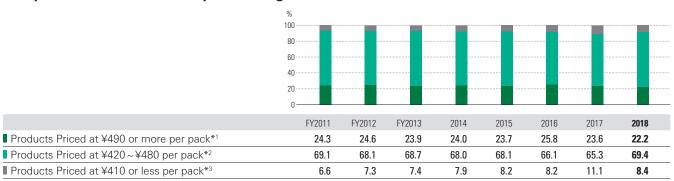
^{*} Jul. 2006 ~ Sep. 2010: ¥320 or more Oct. 2010 ~ Mar. 2014: ¥440 or more Apr. 2014 ~ Sep. 2018: ¥450 or more

JT Revenue per Thousand Cigarettes



Note: JT Revenue per thousand cigarettes = (retail price sales – retailer margins – consumption tax – excise taxes) / sales volume X 1,000 From 2018, the figure includes the effects of IFRS15 application

Composition of JT Products by Price Range



^{*1} Jul. 2006 ~ Sep. 2010: ¥320 or more, Oct. 2010 ~ Mar. 2014: ¥440 or more, Apr. 2014 ~ Sep. 2018: ¥450 or more *2 Jul. 2006 ~ Sep. 2010: ¥300, Oct. 2010 ~ Mar. 2014: ¥410, Apr. 2014 ~ Sep. 2018: ¥420~¥440 *3 Jul. 2006 ~ Sep. 2010: ¥290 or less, Oct. 2010 ~ Mar. 2014: ¥400 or less, Apr. 2014 ~ Sep. 2018: ¥410 or less

New Product Launches and Sales Area Expansion

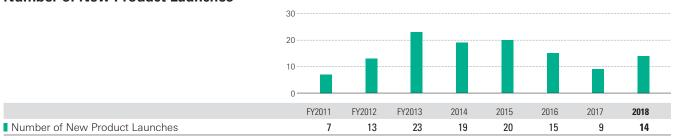
2018 (14 products)

(Menthol: 7 products, Tar 1mg: 2 products, Products at ¥490 or more per pack: 8 products)

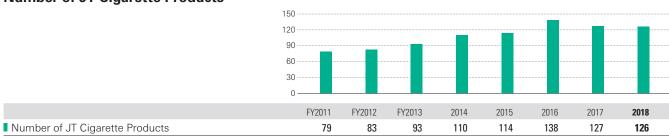
Date	Product	Menthol	Tar (mg)	Nicotine (mg)	Price*	Sales Region
February 1	Seven Stars Prime Leaf 12 Box	_	12	1.1	480	Limited
February 1	Seven Stars Prime Leaf 8 Box	_	8	0.7	480	Limited
February 23	Natural American Spirit Organic Mint	0	12	1.5	520	Nationwide
March 19	Pianissimo Temore 6	_	6	0.4	490	Fukuoka and Okinawa
March 19	Pianissimo Temore ONE	_	1	0.1	490	Fukuoka and Okinawa
June 4	Camel Lights Box	_	6	0.6	400	Nationwide
June 4	Camel Menthol Lights Box	0	5	0.5	400	Nationwide
September 3	MEVIUS Mix Green Cooler for Ploom TECH	0	_	_	490	Nationwide
October 8	Zerostyle Snus Vanilla	_	_	_	500	Limited
October 8	Zerostyle Snus Cool Mint	0	_	_	500	Limited
November 1	Winston Compact Menthol Purple 5 Box	0	5	0.5	410 (19 sticks)	Nationwide
November 1	Winston Compact Menthol Purple One Box	0	1	0.1	410 (19 sticks)	Nationwide
December 3	Pianissimo Strawberry Mango Pink Cooler for Ploom TECH	0	_	_	490	Nationwide
December 3	Pianissimo Lemon Tea Gold Aroma for Ploom TECH	_	_	_	490	Nationwide

^{*} In principle, prices on this table are as of December 31, 2018. However, the prices of Seven Stars Prime Leaf 12 Box and Seven Stars Prime Leaf 8 Box are as of their launch timing. After price increase in October 2018, these products are not available besides duty-free market in Japan.

Number of New Product Launches



Number of JT Cigarette Products

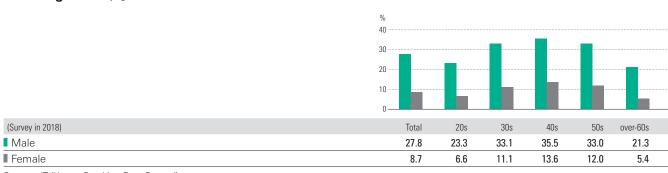


Smoking Rate (by gender)



Source: JT "Japan Smoking Rate Survey"

Smoking Rate (by age)



Source: JT "Japan Smoking Rate Survey"

Taxation

All tobacco products sold in Japan are subject to the national tobacco excise tax, national tobacco special excise tax, and local tobacco excise tax. As of March 2019, the national tobacco excise tax is set at ¥5,802 per thousand cigarettes, the national tobacco special excise tax at ¥820 per thousand cigarettes, and the local tobacco excise tax is set at ¥6,622 per thousand cigarettes.

Incremental tax hikes will be implemented on tobacco products two times in October 2020 and October 2021, by ¥1 per cigarette unit each year.

In the past, T-Vapor was classified as "pipe tobacco." The taxable amount for T-Vapor products was determined through weight conversion to cigarette units. From October 2018, a new taxation category for T-Vapor was established, with T-Vapor products subsequently being taxed using a conversion method based on weight and retail price.

From 2018 to 2022, as a transitional measure for the change in the taxation system, the ratio of the conversion method under the former taxation system will be gradually reduced and the ratio of the conversion method under the new taxation system will be gradually increased.

In addition, the Consumption Tax Law imposes an 8% consumption tax on manufactured tobacco, as is the case with other goods and services. Manufactured tobacco is sold at retail list price, which is tax-inclusive.

All tobacco excise taxes and the consumption tax are levied not only on tobacco products manufactured in Japan but also on imported tobacco products. However, no customs duty has been imposed on imported tobacco products since April 1987.

Changes of Tobacco Excise Taxes

		Tobacco Consumption Tax				
	A	pr. 1985	Ma	y 1986		
	Ad valorem (%)	Ad valorem Weight based Ad valorem (%) (¥/1,000 units) (%)				
National Tobacco Excise Tax	23.0	582	23.0	1,032		
National Tobacco Special Excise Tax	_	_	_	_		
Local Tobacco Excise Tax	22.4	550	22.4	1,000		
Total Tobacco Excise Tax	45.4	1,132	45.4	2,032		
Consumption Tax	_	_	_	_		
Changes in Taxation	• Tobacco C Tax introdu	iced	* ¥1,000 dedu tax base for • Tobacco Co Tax increase	Ad valorem nsumption		

Reference Retail Price of Mild Seven/MEVIUS per pack ¥220 Tax Rate on Mild Seven/MEVIUS per pack (incl. 56.7% 59.7% Consumption Tax)

Breakdown of List Price per Pack

(As of March 2019)	0	te product (480 per pack)	(MEVIUS for	r product r Ploom TECH, 190 per pack)			
Consumption Tax	¥35.56	7.41%	¥36.29	7.41%			
Retailer's Margin	¥48.00	10.00%	¥49.00	10.00%			
Total Tobacco Excise Tax	¥264.88	55.18%	¥65.17	13.30%			\
National Tobacco Excise Tax	¥116.04	24.18%	¥28.55	5.83%		Net sales	Retail price
Local Tobacco Excise Tax	¥132.44	27.59%	¥32.59	6.65%	Not color	including excise	
National Tobacco Special Excise Tax	¥16.40	3.42%	¥4.04	0.82%	Net sales excluding excise	taxes	
JT's Proceeds	¥131.56	27.41%	¥339.54	69.29%	taxes		

								_					
						To	oacco Excise	Tax					
	Apr. 1989	Apr. 2014	Dec. 1998	May 1999	Jul. 2013	Jul. 2006	Oct. 2010	Apr. 2014	Oct. 2018	Oct. 2019 (plan)	Oct. 2020 (plan)	Oct. 2021 (plan)	Oct. 2022 (plan)
						Weight	based (¥/1,0	NN units)					
National Talesca						vvoigitt	Da3Ca (+/ 1,0	oo umtaj					
National Tobacco Excise Tax	3,126	3,126	3,126	2,716	3,126	3,552	5,302	5,302	5,802	5,802	6,302	6,802	6,802
National Tobacco Special Excise Tax	_	_	820	820	820	820	820	820	820	820	820	820	820
Local Tobacco Excise Tax	3,126	3,126	3,126	3,536	3,946	4,372	6,122	6,122	6,622	6,622	7,122	7,622	7,622
Total Tobacco Excise Tax	6,252	6,252	7,072	7,072	7,892	8,744	12,244	12,244	13,244	13,244	14,244	15,244	15,244
Consumption Tax	3.0%	5.0%	5.0%	5.0%	5.0%	5.0%	5.0%	8.0%	8.0%	10.00%	10.00%	10.00%	10.00%
Changes in Taxation	Consumption Tax intro- duced Tobacco Consumption Tax renamed Tobacco Excise Tax	sumption Tax was increased	National Tobacco Special Excise Tax intro- duced	budget alloca-			Tobacco Excise Tax increased		Excise Tax increased • Taxation		Excise Tax increased	Tobacco Excise Taxincreased Taxation system changed (fourth phase, only for T-Vapor)	
Reference													
Retail Price of Mild Seven/MEVIUS per pack	¥220	¥230	¥250	¥250	¥270	¥300	¥410	¥430	¥480				
Tax Rate on Mild Seven/MEVIUS per pack (incl. Consumption Tax)	59.7%	59.1%	61.3%	61.3%	63.2%	63.1%	64.5%	64.4%	62.60%	_	_	_	_

Note on Former Third Class Cigarettes:
The Tobacco Tax Law was amended in the 2015 tax reform, and the reduced tax rate for the former third class cigarettes was abolished in April 2016.
Transitional measures have been taken to implement tax rate changes in stages for the period from inception through October 1, 2019.

Changes of Tax Rates (T-Vapor)

Former taxation system

T-Vapor classified as "pipe tobacco" for taxation.

The tax for pipe tobacco is calculated by converting each taxable gram (the weight of leaf tobacco and roll paper or capsules) into one cigarette unit. (Our T-Vapor product, MEVIUS for Ploom TECH, had 2.8 taxable grams per pack under the former taxation system, equivalent to 2.8 cigarette units.)

New taxation system

From October 2018, a new taxation category for T-Vapor was established that applies both a weight-based tax and ad valorem tax.

New standard defining the weight-based taxable amount: the weight of leaf tobacco and glycerin filler in products (the weight of roll paper and capsules are excluded).

- Calculation method to convert the taxable portion based on weight to the number of cigarette units: 0.4 taxable grams are converted to 0.5 cigarette units.
- (Our T-Vapor product, MEVIUS for Ploom TECH, has 2.5 taxable grams per pack under the new taxation system. If the new taxation system is fully applied at 100%, the weight-based tax on MEVIUS for Ploom TECH will be equivalent to 3.125 cigarette units.)
- Calculation method to convert the taxable portion based on retail price to the number of cigarette units: T-Vapor product retail price (excluding consumption tax) is divided by the amount equivalent to one cigarette unit (13.244 yen*/0.6), then multiplied by 0.5.
 - *As of March 2019

(The retail price of our T-Vapor product, MEVIUS for Ploom TECH, is 453.7 yen*. If the new taxation system is fully applied at 100%, the ad valorem tax of MEVIUS for Ploom TECH will be equivalent to 10.279 cigarette units.)

*As of March 2019, excluding consumption tax

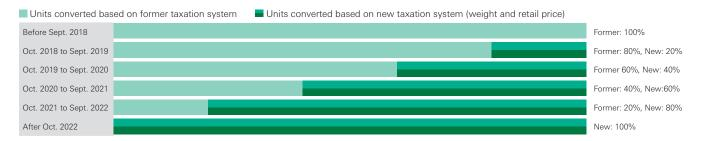
Transitional Measures

During the period from October 2018 to September 2022, the former and new taxation systems will be combined, with the application ratio of the new taxation system raised in five stages.

As a result, the taxable amount of T-Vapor products converted into cigarette units is calculated (as of March 2019) to be the sum of the:

- number of units converted based on the former taxation system x 0.8
- number of units converted based on weight under the new taxation system x 0.2
- number of units converted based on retail price under the new taxation system x 0.2

As of March 2019, the taxable amount per pack of our T-Vapor product, MEVIUS for Ploom TECH, is equivalent to 4.921 cigarette units.

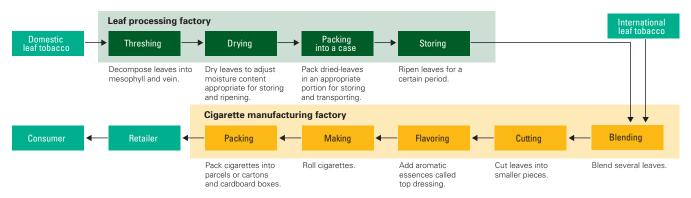


Reference

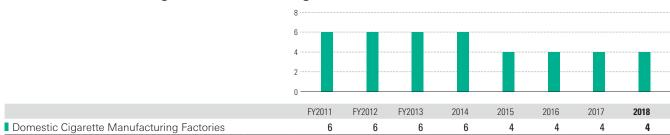
Changes of Tobacco Excise Tax on MEVIUS for Ploom TECH

	Before Sept. 2018 Former taxation system Taxable amount converted to cigarette units: 2.8 Total tobacco excise tax per unit: ¥12.244	After Oct. 2018 Former taxation system and new taxation system combined Taxable amount converted to cigarette units: 4.921 Total tobacco excise tax per unit: ¥13.244
National Tobacco Excise Tax	14.85	28.55
National Tobacco Special Excise Tax	2.30	4.04
Local Tobacco Excise Tax	17.14	32.59
Total Tobacco Excise Tax	34.28	65.17
Consumption Tax	34.07	36.29
Retail Price of MEVIUS for Ploom TECH per pack	¥460	¥490
Tax Rate on MEVIUS for Ploom TECH per pack (incl. consumption tax)	14.9%	20.7%

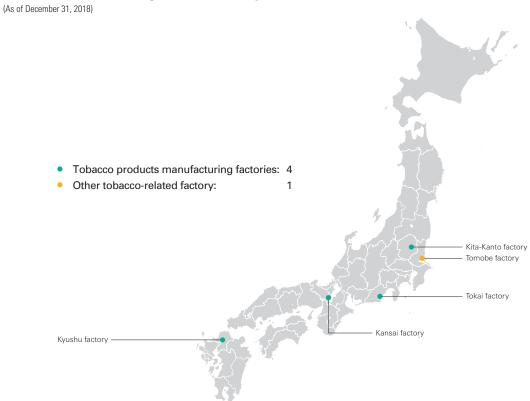
Tobacco Manufacturing System



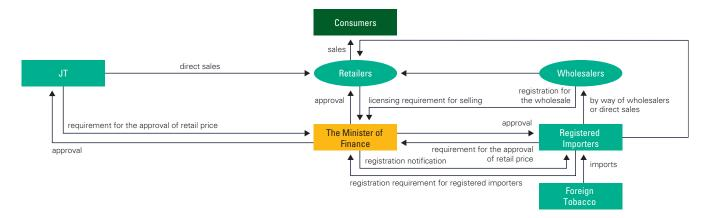
Number of Domestic Cigarette Manufacturing Factories



Tobacco Manufacturing-related Factory Location



Tobacco Sales System

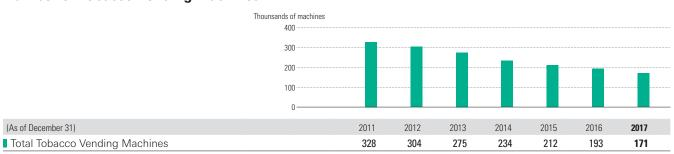


Number of Tobacco Retailers



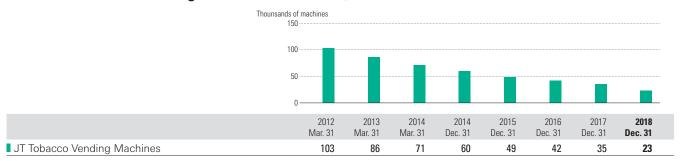
Source: Ministry of Finance

Number of Tobacco Vending Machines

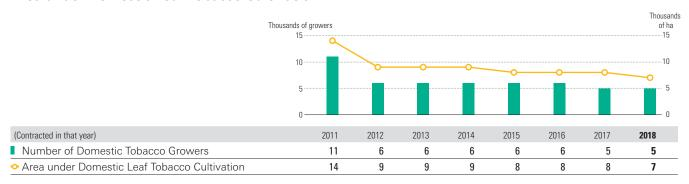


Source: Japan Vending System Manufacturers Association

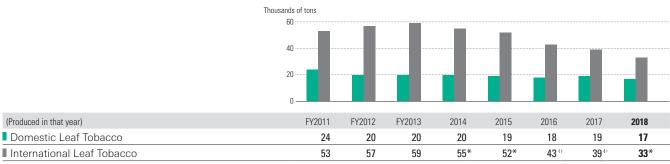
Number of Tobacco Vending Machines (JT Tobacco Vending Machines)



Number of Domestic Tobacco Growers and Area under Domestic Leaf Tobacco Cultivation



Volume of Domestic and International Leaf Tobacco Purchase



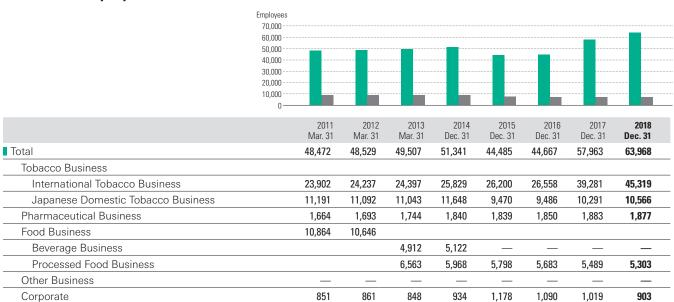
^{*} Results of January-December

Total Payment for Domestic Leaf Tobacco and Price per 1kg



Number of Employees/Subsidiaries and Affiliates

Number of Employees



Note: The number of employees includes only those who are presently working directly for the Group. It excludes those who are seconded, on extended leave, etc.

	2011 Mar. 31	2012 Mar. 31	2013 Mar. 31	2014 Dec. 31	2015 Dec. 31	2016 Dec. 31	2017 Dec. 31	2018 Dec. 31
Number of Employees (parent company)	8,928	8,936	8,925	8,915	7,549	7,298	7,336	7,457
Number of Employees Based on Enrollment (parent company)	9,842	9,824	9,782	9,804	8,194	7,965	8,051	8,131

Note: The number of employees in the international tobacco business is calculated based on the number of employees as of December 31 on each year.

Status of Subsidiaries and Affiliates

(As of December 31, 2018)

Name	Location	Capital (Millions of yen)	Principal business	Holding rate of voting rights (%)
TS Network Co., Ltd.	Taito-ku, Tokyo	460	Japanese Domestic Tobacco	85.3
JT Logistics Co., Ltd.	Chuo-ku, Tokyo	207	Japanese Domestic Tobacco	100
Japan Filter Technology Co., Ltd.	Sumida-ku, Tokyo	461	Japanese Domestic Tobacco	88.9
Fuji Flavor Co., Ltd.	Hamura-shi, Tokyo	196	Japanese Domestic Tobacco	100
JT Engineering Inc.	Sumida-ku, Tokyo	200	Japanese Domestic Tobacco	100
TRUE SPIRIT TOBACCO COMPANY	Minato-ku, Tokyo	45	Japanese Domestic Tobacco	100
JT International Group Holding B.V.	Netherlands	thousands USD 1,800,372	International Tobacco	100 (100)
JT International Holding B.V.	Netherlands	thousands USD 1,800,372	International Tobacco	100 (100)
JT International S.A.	Switzerland	thousands CHF 1,215,425	International Tobacco	100 (100)
LLC JTI Russia	Russia	thousands RUB 108,700	International Tobacco	100 (100)
Gallaher Group Plc	UK	thousands GBP 172,495	International Tobacco	100 (100)
LLC Petro	Russia	thousands RUB 328,439	International Tobacco	100 (100)
JT International Germany GmbH	Germany	thousands EUR 37,394	International Tobacco	100 (100)
JTI Polska Sp. z o. o.	Poland	thousands PLN 200,000	International Tobacco	100 (100)
JTI Tütün Urunleri Sanayi A.S.	Turkey	thousands TRY 148,825	International Tobacco	100 (100)
Torii Pharmaceutical Co., Ltd.	Chuo-ku, Tokyo	5,190	Pharmaceutical	54.9
Akros Pharma Inc.	USA	thousands USD 1	Pharmaceutical	100 (100)
TableMark Holdings Co., Ltd.	Chuo-ku, Tokyo	47,503	Processed Food	100
TableMark Co., Ltd.	Chuo-ku, Tokyo	22,500	Processed Food	100 (100)

Notes: In addition to the above, JT has 205 consolidated subsidiaries and 11 companies accounted for by the equity method.

The figures in parentheses in the "Holding rate of voting rights" column are indirect holding rates included in the figures outside the parentheses

Glossary FY2014 (Reported basis) Results of twelve-month period from January 1 to December 31, 2014 for the international business and results of nine-month period from April 1 to December 31, 2014 for the Japanese domestic businesses. Like-for-Like (L-f-L) basis For the purpose of fair comparison of business performance, results of twelve-month period with regard to all business segments in continuing operations from January 1 to December 31, 2014, in comparison to the results of fiscal year ended December 31, 2015, were disclosed for reference. Adjusted Net Sales Excluding Excludes the imported tobacco, domestic duty free, the China Division and other peripheral **Excise Taxes** businesses in the Japanese domestic tobacco business. Excludes the distribution, contract manufacturing and other peripheral businesses in the international tobacco business. **Core Revenue** Excludes revenue from distribution of imported tobacco in the Japanese domestic tobacco business, among others, but includes revenue from domestic duty free, the China business and RRP* such as Ploom TECH devices and capsules. Includes revenue from waterpipe tobacco products and RRP*, but excludes revenues from distribution, contract manufacturing and other peripheral businesses in the international tobacco business **EBITDA** Operating income + depreciation and amortization Adjusted EBITDA Operating profit + depreciation and amortization + adjustment items (income and costs)* *Adjustment items (income and costs) = impairment losses on goodwill ± restructuring income and costs ± others **Adjusted Operating Profit** Operating profit + amortization of acquired intangibles arising from business acquisitions + adjustment items (income and costs)* *Adjustment items (income and costs) = impairment losses on goodwill ± restructuring income and costs ± others **ROA** JGAAP: ROA = (Ordinary income) / Total assets [average of beginning and ending balance for the period] IFRS: ROA = (Profit before income taxes) / Total assets [average of beginning and ending balance for the period] **FCF** FCF is the sum of cash flows from operating activities and investing activities, but excludes the following items; - From operating CF: interest received, dividends received, interest paid and income taxes related to these items From investing CF: purchase of investment securities (both short-term and long-term), payments into time deposits, proceeds from sale or redemption of investment securities (both short-term and long-term), proceeds from withdrawal of time deposits and other investing activities not for business operation purposes **Depreciation & Amortization** JGAAP: Depreciation of Tangible Fixed Assets + Amortization of Intangible Fixed Assets + Amortization of Long-Term Prepaid Expenses + Amortization of Goodwill IFRS: Depreciation of tangible fixed assets + Amortization of intangible fixed assets Liquidity Cash and deposits + Marketable securities + Securities purchased under repurchase agreements **Interest-Bearing Debt** Short-term bank loans + CP + bonds + long-term borrowings + lease obligations **Interest Coverage Ratio** JGAAP: Interest Coverage Ratio = Cash flow from operating activities / Interest expenses*

IFRS: Interest Coverage Ratio = Cash flow from operating activities / Interest paid**

* Amount on Income Statement

** Amount on Cash Flow Statement

Total Shipment Volume (International Tobacco Business) Includes fine cut, cigars, pipe tobacco, snus and kretek, but excludes contract manufactured products, waterpipe tobacco products and RRP*.

JT Cigarette Sales Volume (Japanese Domestic Tobacco **Business)**

*Reduced-Risk Products (RRP): Products with the potential to reduce the risks associated with smokina.

Excludes sales volume of domestic duty free, the China business and RRP*

GFB (Global Flagship Brand) (International Tobacco Business) Winston, Camel, MEVIUS and LD