JT Group Consolidated Financial Results 2017 Results and 2018 Forecast

Naohiro Minami JT Group Chief Financial Officer

*Please be reminded that the figures shown on these slides may differ from those shown in the financial statements as they are intended to facilitate the reader's understanding of individual businesses. *For details of each term, please refer to annotations on slide 3 and 4.

FORWARD-LOOKING STATEMENTS

This presentation contains forward-looking statements. These statements appear in a number of places in this presentation and include statements regarding the intent, belief, or current and future expectations of our management with respect to our business, financial condition and results of operations. In some cases, you can identify forward-looking statements by terms such as "may", "will", "should", "would", "expect", "intend", "project", "plan", "aim", "seek", "target", "anticipate", "believe", "estimate", "predict", "potential" or the negative of these terms or other similar terminology. These statements are not guarantees of future performance and are subject to various risks and uncertainties. Actual results, performance or achievements, or those of the industries in which we operate, may differ materially from any future results, performance or achievements expressed or implied by these forward-looking statements. In addition, these forward-looking statements are necessarily dependent upon assumptions, estimates and data that may be incorrect or imprecise and involve known and unknown risks and uncertainties. Forward-looking statements regarding operating results are particularly subject to a variety of assumptions, some or all of which may not be realized.

Risks, uncertainties or other factors that could cause actual results to differ materially from those expressed in any forward-looking statement include, without limitation:

- (1) decrease in demand for tobacco products in key markets;
- (2) restrictions on promoting, marketing, packaging, labeling and usage of tobacco products in markets in which we operate;
- (3) increases in excise, consumption or other taxes on tobacco products in markets in which we operate;
- (4) litigation around the world alleging adverse health and financial effects resulting from, or relating to, tobacco products;
- (5) our ability to realize anticipated results of our acquisition or other similar investments;
- (6) competition in markets in which we operate or into which we seek to expand;
- (7) deterioration in economic conditions in areas that matter to us;
- (8) economic, regulatory and political changes, such as nationalization, terrorism, wars and civil unrest, in countries in which we operate;
- (9) fluctuations in foreign exchange rates and the costs of raw materials; and
- (10) catastrophes, including natural disasters.

<Definitions>

Adjusted operating profit: Adjusted OP:	Adjusted operating profit = operating profit + amortization cost of acquired intangibles arising from business acquisitions + adjusted items (income and costs)* * Adjusted items (income and costs) = impairment losses on goodwill ± restructuring income and costs ± others			
Profit:	Profit attributable to owners of the parent company			
Reduced-Risk Products (RRP):	Products with potential to reduce the risks associated with smoking			
GFB:	Global Flagship Brands: Unitl 2017: Winston, Camel, MEVIUS, LD, Benson & Hedges, Glamour, Sobranie, Silk C (9 brands)	ut, Natural American S	pirit	
	From 2018: Winston, Camel, MEVIUS and LD (4 brands)			
Shipment volume: (International tobacco business)	Includes fine cut, cigars, pipe tobacco, snus and kretek but excludes contract manufactu tobacco and Reduced-Risk Products	red products, waterpipe	Э	
Core revenue: (International tobacco business)	Includes revenue from waterpipe tobacco and Reduced-Risk Products, but excludes reve contract manufacturing and other peripheral businesses.	enues from distribution,	1	
© Copyright JT 2018	Tokyo – February 7, 2018	JT Investor Meeting	3	

<Definitions>

Industry volume (Japanese domestic tobacco business)	Industry volume of tobacco products in Japan market (including Reduced-Risk Products)
Cigarette industry volume (Japanese domestic tobacco business)	Industry volume of cigarettes in Japan market (excluding Reduced-Risk Products)
Cigarette sales volume (Japanese domestic tobacco business)	Excludes sales volume of domestic duty free, the China business and Reduced-Risk Products
Core revenue: (Japanese domestic tobacco business)	Includes revenue from domestic duty free, the China business and Reduced-Risk Products such as Ploom TECH devices and capsules but excludes revenue from distribution of imported tobacco in the Japanese domestic tobacco business, among others.

4

JT

JT Investor Meeting

5

2017 Results

Tokyo – February 7, 2018

Consolidated Financial Results

		(JPY BN)
	<u>2017</u> <u>Actual</u>	<u>Change</u> <u>vs. PY</u>
At constant FX		
Adjusted Operating Profit	583.2	-0.6%
<u>Reported</u>		
Revenue	2,139.7	-0.2%
Adjusted Operating Profit	585.3	-0.3%
Operating Profit	561.1	-5.4%
Profit	392.4	-6.9%
FCF	72.6	+388.8 (JPY BN)

Adjusted Operating Profit at constant FX

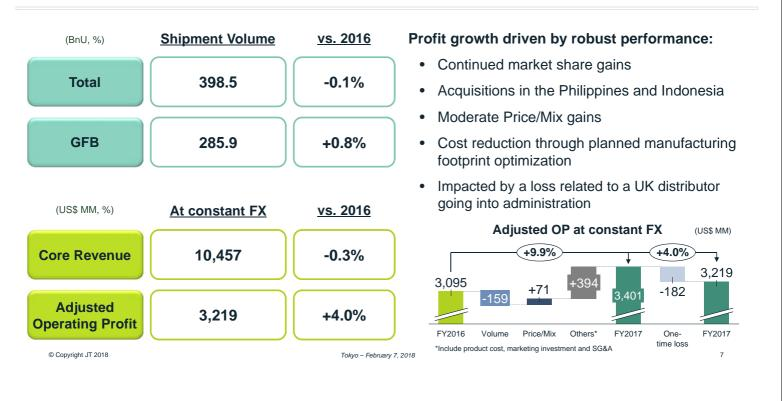
Delivered solid profit despite a challenging business environment

• Impacted by a non-recurring unfavorable event

Reported

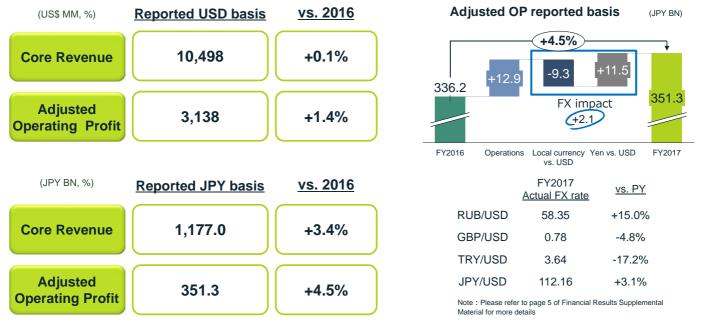
• Revenue, Adjusted Operating Profit

- Stable with limited FX impact
- Operating Profit, Profit
 - Declined due to a decrease in gains from the sale of real estate assets
- FCF
 - Increased mainly due to lower acquisition spending



International Tobacco Business Results - Volume / At constant FX

International Tobacco Business Results – Reported basis

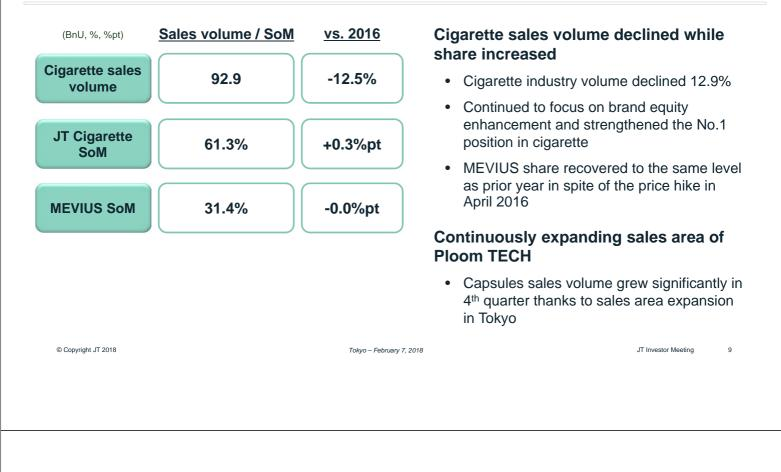


© Copyright JT 2018

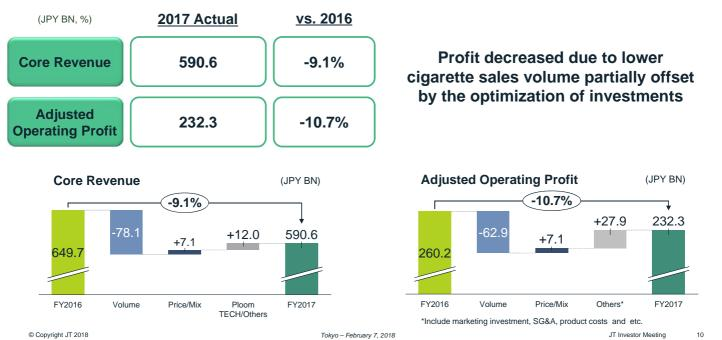
Tokyo – February 7, 2018

JT Investor Meeting 8

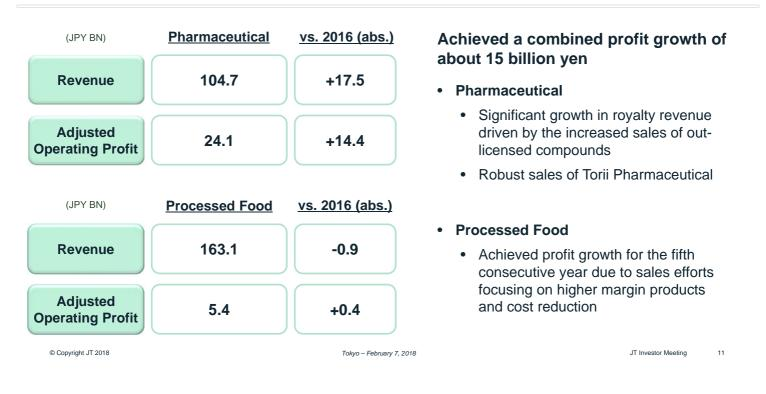
Japanese Domestic Tobacco Business Results - Sales volume / SoM



Japanese Domestic Tobacco Business Results - Financial Results



Tokyo – February 7, 2018



Pharmaceutical and Processed Food Business Results

[This slide is intentionally left blank]



JT Investor Meeting

13

2018 Forecast

Tokyo – February 7, 2018

Consolidated Financial Forecast

		(JPY BN)
	<u>2018</u> Forecast	<u>Change</u> <u>vs. PY</u>
At constant FX		
Adjusted Operating Profit	607.0	+3.7%
<u>Reported</u>		
Revenue	2,220.0	+3.8%
Adjusted Operating Profit	600.0	+2.5%
Operating Profit	561.0	-0.0%
Profit	394.0	+0.4%
FCF	300.0	+227.4 (JPY BN)

Adjusted Operating Profit at constant FX

Aim to grow profit and invest for the future amid a challenging business environment

Reported

• Revenue, Adjusted Operating Profit

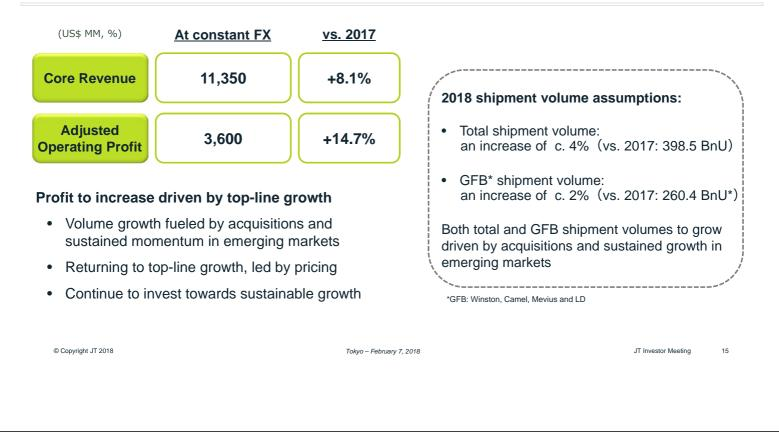
- To increase driven by international tobacco business returning to top-line growth
- Operating Profit, Profit
 - To remain flat, reflecting unfavorable comparisons and an increase in intangible amortization related to business acquisitions
- FCF
 - To invest in Reduced-Risk Products and our business foundations

© Copyright JT 2018

Tokyo – February 7, 2018

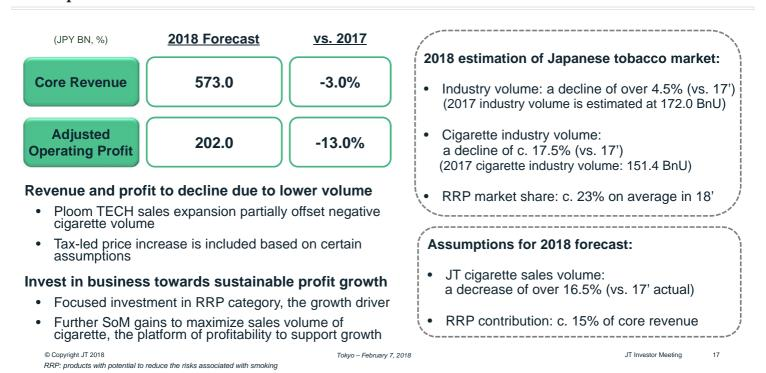
Reduced-Risk Products: products with potential to reduce the risks associated with smoking

International Tobacco Business Forecast – At constant FX



International Tobacco Business Forecast – Reported basis

(US\$ MM, %)	Reported USD basis	<u>vs. 2017</u>	Limited F	X movements	impact
Core Revenue	11,500	+9.5%		2018 <u>FX assumptions</u>	<u>vs. PY</u>
			RUB/USD	58.00	+0.6%
Adjusted Operating Profit	3,600	+14.7%	GBP/USD	0.74	+5.0%
			EUR/USD	0.83	+6.9%
			CHF/USD	0.98	+0.5%
(JPY BN, %)	Reported JPY basis	<u>vs. 2017</u>	TWD/USD	29.50	+3.2%
Core Revenue			TRY/USD	3.80	-4.1%
	1,265.0	+7.5%	IRR/USD	43,600	-11.0%
			JPY/USD	110.00	-1.9%
Adjusted Operating Profit	396.0	+12.7%			



Japanese Domestic Tobacco Business Forecast

Pharmaceutical and Processed Food Business Forecast



Continuously contribute to the Group profit growth

- Pharmaceutical
 - Royalty revenue continues to grow while expecting a negative impact related to the drug price revision

Processed Food

- The sales of frozen and ambient processed food as well as seasonings expected to increase
- CAPEX to expand capacity progressing as planned



Closing Remarks

Tokyo – February 7, 2018

JT Investor Meeting 19

Closing Remarks

Profit growth target (Three-year CAGR)

Adjusted Operating Profit at constant FX growth

Mid to high single-digit

• Dividend per share

- 2017: JPY 140 (+7.7% vs. 2016)
- 2018: JPY 150 (+7.1% vs. 2017)

