JT Group 2019 Third-Quarter Results

Naohiro Minami JT Group Chief Financial Officer

*Please be reminded that the figures shown on these slides may differ from those shown in the financial statements as they are intended to facilitate the reader's understanding of individual businesses.
*For details of each term, please refer to annotations on slide 18, 19 and 20.

FORWARD-LOOKING STATEMENTS

This presentation contains forward-looking statements. These statements appear in a number of places in this document and include statements regarding the intent, belief, or current and future expectations of our management with respect to our business, financial condition and results of operations. In some cases, you can identify forward-looking statements by terms such as "may", "will", "should", "would", "expect", "intend", "project", "plan", "aim", "seek", "target", "anticipate", "believe", "estimate", "predict", "potential" or the negative of these terms or other similar terminology. These statements are not guarantees of future performance and are subject to various risks and uncertainties. Actual results, performance or achievements, or those of the industries in which we operate, may differ materially from any future results, performance or achievements expressed or implied by these forward-looking statements. In addition, these forward-looking statements are necessarily dependent upon assumptions, estimates and data that may be incorrect or imprecise and involve known and unknown risks and uncertainties. Forward-looking statements regarding operating results are particularly subject to a variety of assumptions, some or all of which may not be realized.

Risks, uncertainties or other factors that could cause actual results to differ materially from those expressed in any forward-looking statement include, without limitation:

- (1) increase in awareness of health concerns related to smoking;
- (2) regulatory developments; including, without limitation, tax increases and restrictions on sales, marketing, packaging, labeling and use of tobacco products, privately imposed restrictions and governmental investigations;
- (3) litigation around the world alleging adverse health and financial effects resulting from, or relating to, tobacco products;
- (4) our ability to further diversify our business beyond the traditional tobacco industry;
- (5) our ability to successfully expand internationally and make investments outside Japan;
- (6) competition and changing consumer preferences;
- (7) our ability to manage impacts derived from business diversification or business expansion;
- (8) economic, regulatory and political changes, such as nationalization, terrorism, wars and civil unrest, in countries in which we operate;
- (9) fluctuations in foreign exchange rates and the costs of raw materials; and
- (10) catastrophes, including natural disasters.

[This slide is intentionally left blank]

© Copyright JT 2019

Consolidated Results

Financial results through the third-quarter

Adjusted Operating Profit (AOP) at constant FX

 Increased driven by the International Tobacco business growth, despite the decline in the Japanese Domestic Tobacco and Pharmaceutical businesses

Adjusted Operating Profit

· Decreased due to unfavorable currency movements

Operating Profit and Profit

- Decreased as the one-time compensation gain in the Pharmaceutical business was offset by
 - a decline in proceeds from sales of real estate assets, an increase in amortization related to acquisitions and restructuring costs in the International Tobacco business
 - higher financing costs

		(JPY billion)
	2019 Jan-Sep	vs. PY
At constant FX		
AOP	526.2	+3.0%
Reported		
Revenue	1,633.7	-2.5%
AOP	451.5	-11.6%
Operating Profit	440.6	-7.6%
Profit	316.1	-5.0%

3

•

Japanese Domestic Tobacco Business (Result)

Tobacco industry trend

Total industry

- Total industry volume: declined over 6.5%
- Ahead of the October price hike, year-on-year one-time demand was lower due to a moderate price increase versus the October 2018 tobacco excise tax hike
 - RMC*

*RMC: Cigarettes and little cigars

**Shipment basis

5

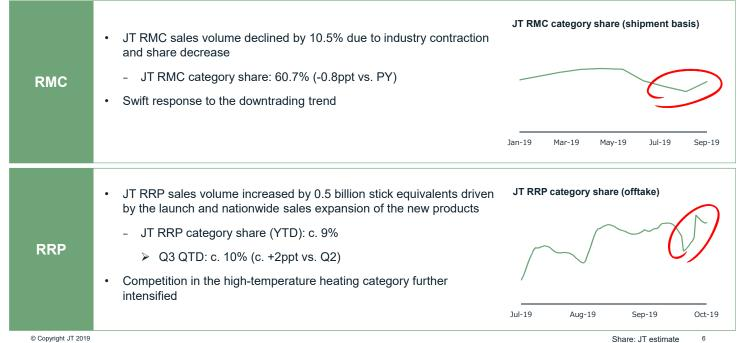
- RMC industry volume: declined over 9%
- Downtrading continued at a pace broadly in-line with our expectation
 - RRP RRP market share in tobacco industry: c. 22.5%** While the RRP industry volume trend remained stable, competition continued to intensify

© Copyright JT 2019

•

Japanese Domestic Tobacco Business (Result)

Sales volume performance



Japanese Domestic Tobacco Business (Topic)

Recent initiatives



Japanese Domestic Tobacco Business (Result)

Financial performance

AOP analysis

[Positive]

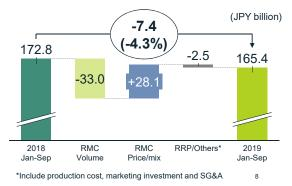
- RMC pricing gains
- · RRP sales volume increase

[Negative]

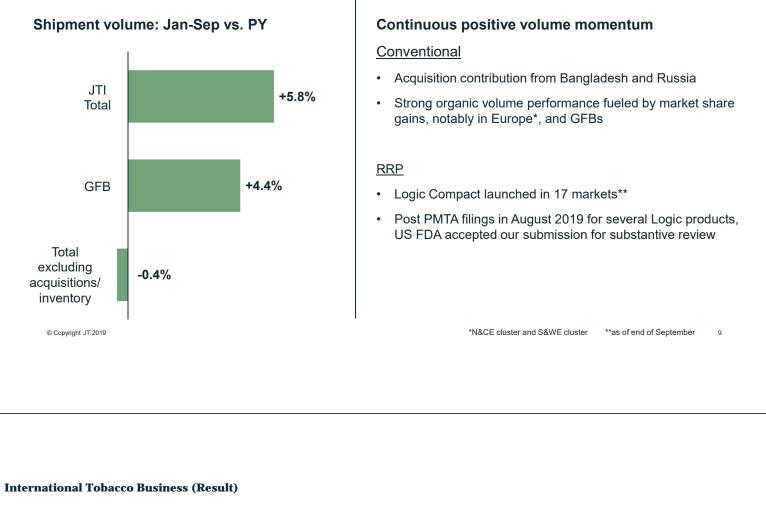
- Significant RMC sales volume decrease
 - Natural decline, RRP market expansion, impact of price revision in 2018
 - Limited one-time demand compared to previous year
- RRP devices/accessories sales decline

		(JPY billion)
	2019 Jan-Sep	vs. PY
Core Revenue	435.8	-1.9%
AOP	165.4	-4.3%

Adjusted Operating Profit



Sales volume performance



Financial performance (at constant FX)

			(USD million
	Constant FX	2019 Jan-Sep	vs. PY
- AOP analysis	Core Revenue	9,471	+8.9%
-	AOP	3,384	+10.2%
 Pricing gains from many markets 			
 Continued business investments, mainly for M&A markets and RRP 	AOP at constant	FX	
			(USD million
		+313 (+10.2%) -31	8
		+559	3,384
	3,071 +72		

Price/mix

Others'

2019

Jan-Sep

Volume

2018

Jan-Sep

Financial performance (reported)

AOP analysis

- Negative FX impact undermined solid business performance
 - Continued headwinds mainly from IRR and RUB
 - In addition, USD weakened against JPY

Change in FX rate

2018 Jan-Sep	2019 Jan-Sep	Change
0.84	0.89	-5.9%
0.74	0.79	-5.8%
53,867	102,297	-47.3%
61.41	65.08	-5.6%
4.60	5.63	-18.4%
109.60	109.12	-0.4%
	Jan-Sep 0.84 0.74 53,867 61.41 4.60	Jan-Sep Jan-Sep 0.84 0.89 0.74 0.79 53,867 102,297 61.41 65.08 4.60 5.63

© Copyright JT 2019

Pharmaceutical/Processed Food Businesses (Result)

Financial performance

Pharmaceutical Business

 Decrease in revenue and AOP mainly due to the termination of the exclusive license agreements for anti-HIV drugs in Japan and lower overseas royalty income

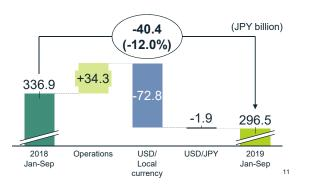
Processed Food Business

- Despite the growth of staple food products, revenue decreased due to the decline in sales of other products
- AOP increased mainly driven by pricing gains, improvement in product mix and cost reductions

		(JPY billion)
Reported	2019 Jan-Sep	vs. PY
Core Revenue	941.6	-1.2%
AOP	296.5	-12.0%

.....

Adjusted Operating Profit (Reported)



		(JPY billion)
	2019 Jan-Sep	vs. PY
Revenue	63.3	-18.4
AOP	7.8	-11.5

		(JPY billion)
	2019 Jan-Sep	vs. PY
Revenue	114.8	-2.4
AOP	2.9	+0.8

Consolidated revised forecast

Currency-neutral/reported AOP: Broadly in-line with previous forecast in spite of downward revision of the Japanese Domestic Tobacco business

Operating profit: Downward revision mainly due to restructuring costs in the International Tobacco business, despite the expected increase in proceeds from sales of real estate assets

Profit: Revised downwards due to downward revision of operating profit and the one-time increase in the estimated average annual effective tax rate. On the other hand, sustainable generation of FCF is expected to continue (IDV billion)

	_			(JPY billion
Japanese Domestic Tobacco Business		FY2019	vs.	
Core revenue and AOP revised downwards due to lower RRP sales volume assumption		Revised forecast	Previous forecast	vs. PY
	At constant FX			
International Tobacco Business	AOP	605.0	-5.0	+1.6%
Currency-neutral/reported core revenue revised upwards	Reported			
AOP remains unchanged	Revenue	2,170.0	-	-2.1%
Pharmaceutical/Processed Food Businesses	AOP	518.0	-5.0	-13.0%
	Operating Profit	505.0	-13.0	-10.6%
 Pharmaceutical: Revenue and AOP revised upwards Processed Food: Revenue revised downwards while AOP remains 	Profit	340.0	-20.0	-11.8%
unchanged	FCF	370.0	+10.0	+JPY264.4b
© Copyright JT 2019				13

opyright JT 2019

Japanese Domestic Tobacco Business (Forecast)

Japanese Domestic Tobacco business: revised forecast

Volume assumptions

- JT RRP sales volume: 4.0 billion \rightarrow 3.3 billion stick equivalents
 - Ploom S sales volume revised downwards
 - Increasing competition in the high-temperature heating category
 - > Trials and retention below our expectation
- JT RMC sales volume decline: c. $-8\% \rightarrow c. -7.5\%$
- Reflecting RMC industry volume trend in July-Sep period
- Strive to recover market share

Financial

- Core revenue: JPY580.0 billion \rightarrow JPY570.0 billion
- AOP: JPY200.0 billion \rightarrow JPY194.0 billion
 - Revision in the top-line
 - No compromise in marketing investment for midto long-term growth, while continuously pursuing cost efficiency

FY2020 onwards

- In terms of financials, it is challenging to turn around in the short-term
 - Prioritize maximizing share and sales volume
- For RRP, expand line-up of refills
 - Work on device upgrades to better meet consumer needs

International Tobacco Business (Forecast)

International Tobacco business: revised forecast

Revised forecast

- Total shipment volume growth: c. $+5\% \rightarrow$ c. +4%
- Core revenue at constant FX: USD12,250 million \rightarrow USD12,320 million
 - Revised upwards mainly driven by additional pricing gains
- Currency-neutral/reported AOP: Remains unchanged
 - Profit arising from the upward revision of core revenue will be reinvested in the business for mid- to long-term growth

15

© Copyright JT 2019

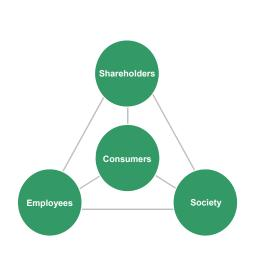
International Tobacco Business (Topic)

Transformation

As our industry is evolving, we must transform ahead of it and leverage opportunities to fuel growth, increase speed and agility, improve service quality, enhance our competencies and empower our employees

WHY?	HOW?		WHEN?
 Duplicate or unclear roles and responsibilities Inconsistencies due to non-standard department design and structure 	 Clarify roles and responsibilities to avoid duplication Create Agile ways of working to deliver 	2020	Roll-out of the 'Agile model' in HQ. Initial set up of Global Business Services (GBS) centers
 Insufficient prioritization of strategic resources High complexity and bureaucracy 	business solutions faster and more effectivelyDesign the right spans of control and reduce layers	2021	Wider incubation and build-up of the 'Agile model' in focus markets.
Narrow utilization of Business Services Centers	 Assign talent to strategic priorities Set up 3 Global Business Services centers (Warsaw, St. Petersburg & Manila) 	2022	Continuous uplift of the 'Agile model' and related skillsets. Full implementation of GBS
financial	i ng costs of USD172 million in 19Q3 savings expected to exceed USD200 million upon co	ompletion	n of the 3-year plan 16

Closing remarks



Regarding FY2019:

- Q3 YTD Results:
 - Grew currency-neutral AOP mainly driven by pricing gains in the International Tobacco business
- · FY2019 revised forecast:
 - Consolidated AOP at constant FX broadly in-line with the previous forecast, despite downward revision in the Japanese Domestic Tobacco business.
 - Continue to aim for year-on-year growth in AOP at constant FX
- Expected annual dividend of JPY154 per share remains unchanged

Towards Business Plan 2020:

- Our intention to aim for sustainable profit growth over mid- to long-term remains unchanged
 - In Japan, we will primarily focus on maximizing market share and sales volume, as we recognize turning around financial performance in the short-term is challenging
- Despite difficult business environment, we acknowledge maintaining/increasing DPS is the key to shareholder return

© Copyright JT 2019

<Definitions>

Adjusted operating profit (AOP):	Adjusted operating profit = operating profit + amortization cost of acquired intangibles arising from business acquisitions + adjusted items (income and costs)* * Adjusted items (income and costs) = impairment losses on goodwill ± restructuring income and costs ± others
Consolidated adjusted operating profit at constant FX:	For International tobacco business, the same foreign exchange rates between local currencies vs. USD and JPY vs. USD as same period in previous fiscal year are applied
Profit:	Profit attributable to owners of the parent company
FCF:	 FCF is sum of cash flows from operating activities and investing activities, but excludes the following items: From operating CF: depreciation from lease transactions, interest received, dividends received, interest paid and income taxes related to these items excluding lease transactions From investing CF: purchase of investment securities (for both short-term and long-term), payments into time deposits, proceeds from sale or redemption of investment securities (for both short-term and long-term), proceeds from withdrawal of time deposits and other investing activities not for business operation purposes

<Definitions>

Reduced-Risk Products (RRP):	Products with potential to reduce the risks associated with smoking
GFB:	Global Flagship Brands: Winston, Camel, MEVIUS and LD (4 brands)
Shipment volume: (International tobacco business)	Includes fine cut, cigars, pipe tobacco, snus and kretek but excludes contract manufactured products, waterpipe tobacco and Reduced-Risk Products
Core revenue: (International tobacco business)	Includes revenue from waterpipe tobacco and Reduced-Risk Products, but excludes revenues from distribution, contract manufacturing and other peripheral businesses
Core revenue / Adjusted operating profit at constant FX (International tobacco business)	The same foreign exchange rates between local currencies vs. USD as same period in previous fiscal year are applied

© Copyright JT 2019

<Definitions>

Industry volume: (Japanese domestic tobacco business)	Industry volume in Japan market by number of sticks based on the internal estimate. This includes cigarettes, little cigars, RRP and others	
RMC: (Japanese domestic tobacco business)	Ready made cigarettes	
RMC industry volume: (Japanese domestic tobacco business)	Industry volume of ready-made-cigarette in Japan market by number of sticks based on the internal estimate. This includes little cigars but excludes RRP	
RMC sales volume: (Japanese domestic tobacco business)	JT's cigarette sales volume excluding the volume of Domestic duty free and the China businesses. This includes little cigars but excludes RRP	
RRP sales volume: (Japanese domestic tobacco business)	JT's RRP sales volume excluding the volume of Domestic duty free business. One pack of consumables is equivalent to 20 sticks of combustible cigarette. This also excludes RRP devices, RRP related accessories, etc.	
Little cigars	Products rolled in tobacco-based paper with the similar format to RMC and classified as "cigars" under the Tobacco Business Act in Japan	
Core revenue: (Japanese domestic tobacco business)	Excluding revenue from distribution of imported tobacco in the Japanese Domestic Tobacco Business, among others, but including revenue from domestic duty free and the China business, as well as RRP related revenue	
RRP related revenue: (Japanese domestic tobacco business)	RRP related revenue, as a part of core revenue, represents the sale of RRP including principally the device and the related accessories	Ł
© Copyright IT 2019		20

19